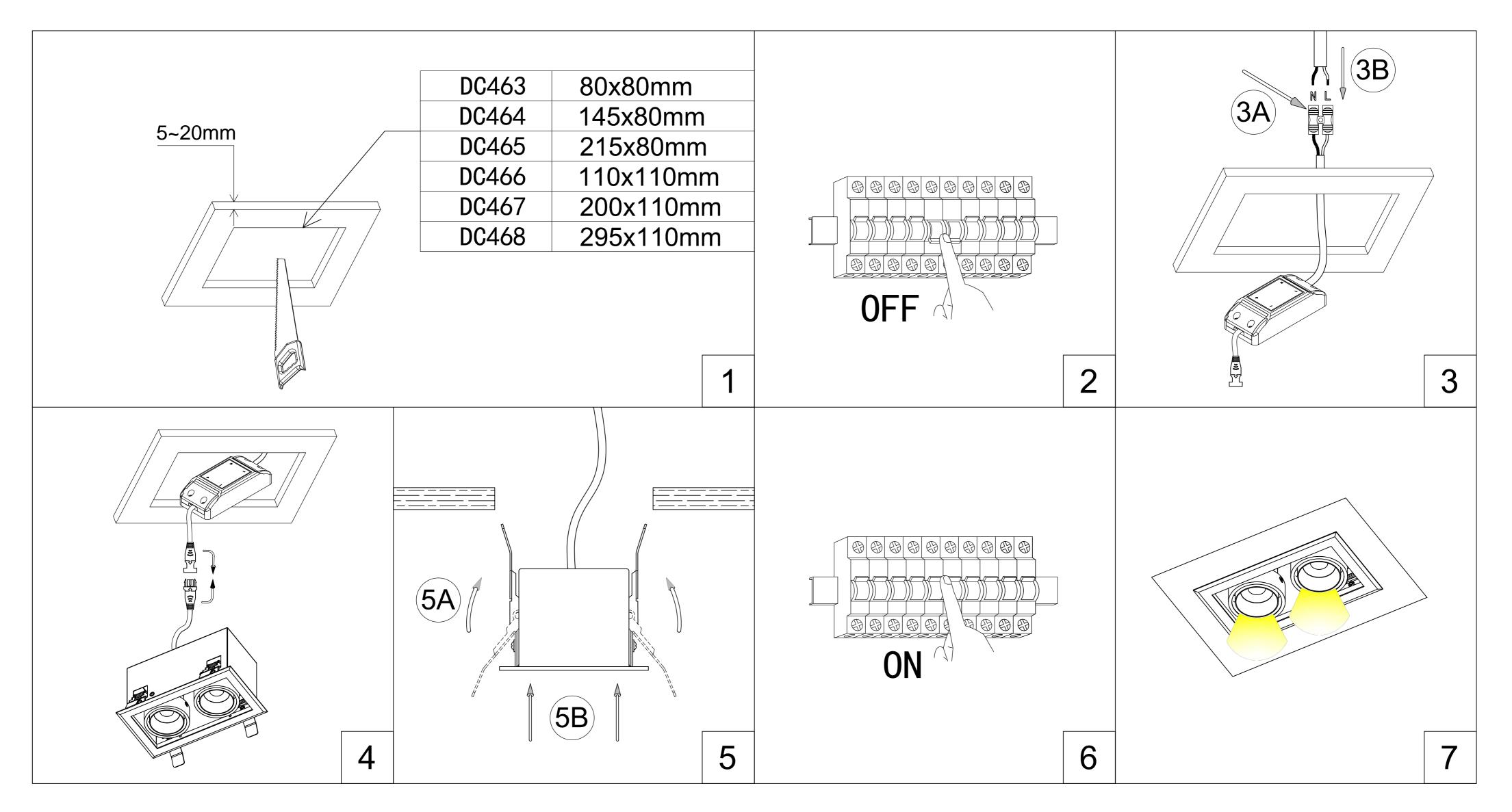
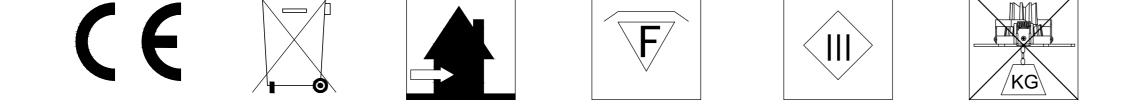
DC464 DC463 DC465 DC466 DC467 DC468

USER MANUAL LED RECESSED SPOTLIGHT

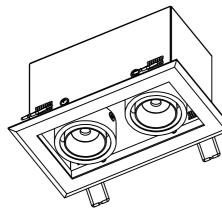


01.MAKE HOLE PATTERN 02.SWITCH OFF MAIN 03.CONNECT POWER-SUPPLY TO THE MAIN 04.CONNECT LAMP TO POWER SUPPLY 05.HOLD SPRINGS 06.PUT LAMP INTO CEILING 07.ADJUST BEAMING 08.SWITCH ON THE MAIN AND LIGHT ON



DC463

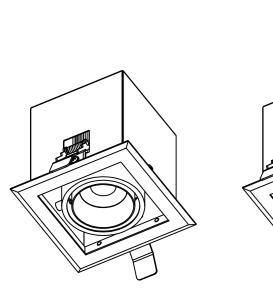
LED-5W

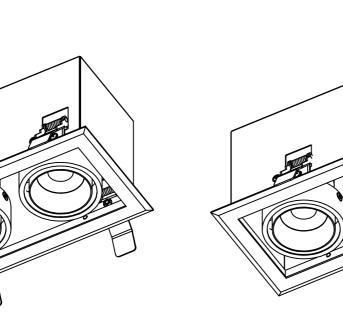


DC464 L97xW97xH83(mm) L167xW97xH83(mm) LED-2x5W open:145x80mm open:80x80mm

DC465 L237xW97xH83(mm) LED-3x5W open:215x80mm

Lamp: CREE COB LED Color:2700K/3000K/4000K/6000K Color rendering: Ra90 Input: 220V-240V AC Current: Constant 500/300/900mA Frequency: 50/60Hz Watt:5W/2x5W/3x5W/12W/2x12W/3x12W Life span: 50,000hrs **Operating temp: -20°**℃**-+40°**℃ **IP20** Dimmable: NO





DC466 L123xW123xH109(mm) LED-12W open:110x110mm

DC467 L218xW123xH109(mm) LED-2x12W open:200x110mm

DC468 L313xW123xH109(mm) LED-3x12W open:295x110mm

Cautions: a.Installed by qualified electrician b.Use only power-supply supplied by manufacturer for products guarantee